


## Battery installing guide for EV4 Mountain Cart










ADITIONAL INFORMATION : POWERING SOCKET IS LOCATED UNDER THE HANDLE !



To put the batteries back in place make all the steps backwards starting from step 3.